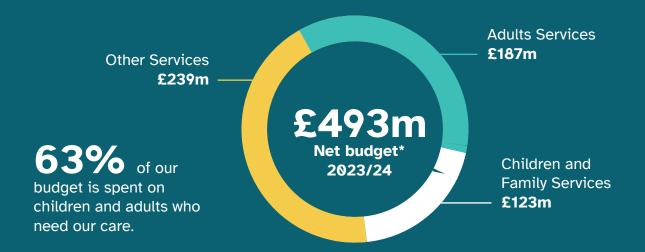


# Our services

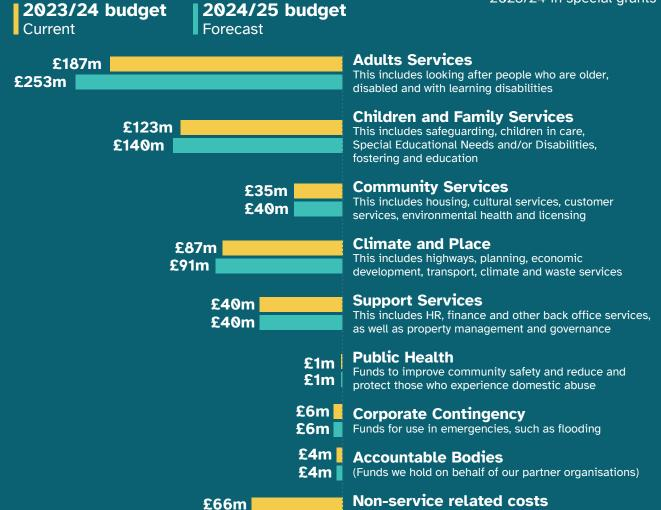


#### Where the money is spent

\*We also receive £56m in 2023/24 in special grants

This includes bank charges, pay award, financing debt

and cost of capital



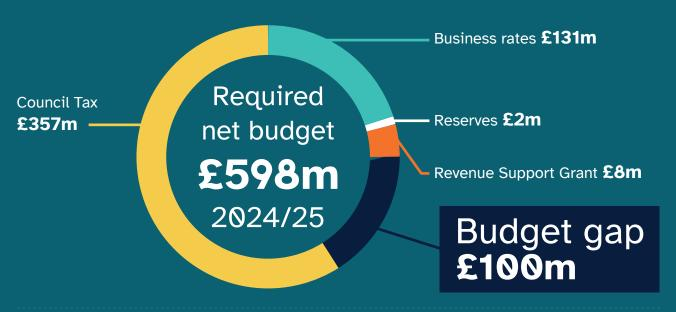
<sup>\*</sup>Figures correct as of month 5 monitoring report

£94m

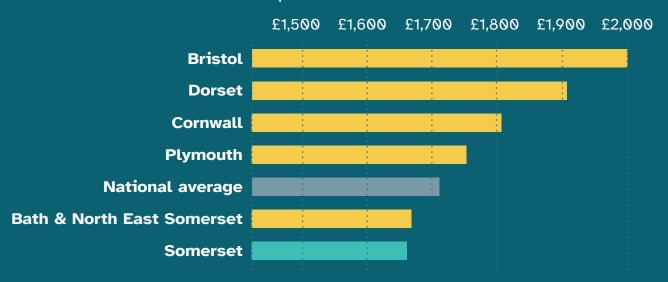


## **Income overview**

Where the council's money comes from



Council Tax - how Somerset compares:





Somerset Council Tax Charge £1,646.04
Average unitary charge £1,727.08



If we raised council tax to the unitary average we would raise a extra £16.7m a year.



The average Somerset Council Tax charge is lower than the majority of other unitary councils, ranked 49th out of 63



Every 1% increase in Council Tax generates an additional £3.4m in income for the council.



# **Adult Services**

## Residential care placement cost (per week)



### Caused by rising costs for



Food



Fuel, heating and electricity

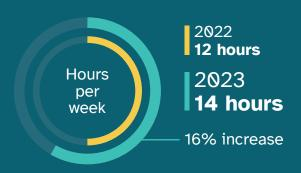


Interest rates

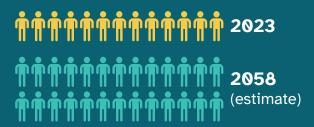


Abandoned Fair Cost of Care exercise

## Average care for a person receiving care at home



#### People in Somerset aged 75+



People aged 75+ expected to double over the next 25 years.

### **Budget overview**



### Key causes of increase



Residential, nursing and at home care fee increases



Provider inflation



Ageing population



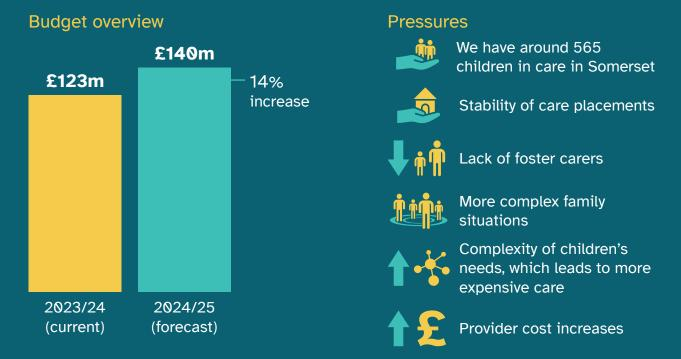
Children with complex needs moving to adulthood



Working age adults



# Children and Family Services

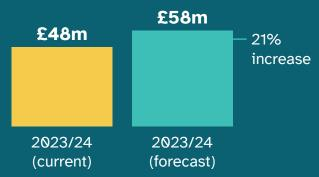


The number of Education, Health and Care Plans (EHCP) has X3 since covid

#### Transport demands and cost (average)



### Care and accommodation costs





In just six years national costs for residential care have more than doubled